







#### Rapid urban Development









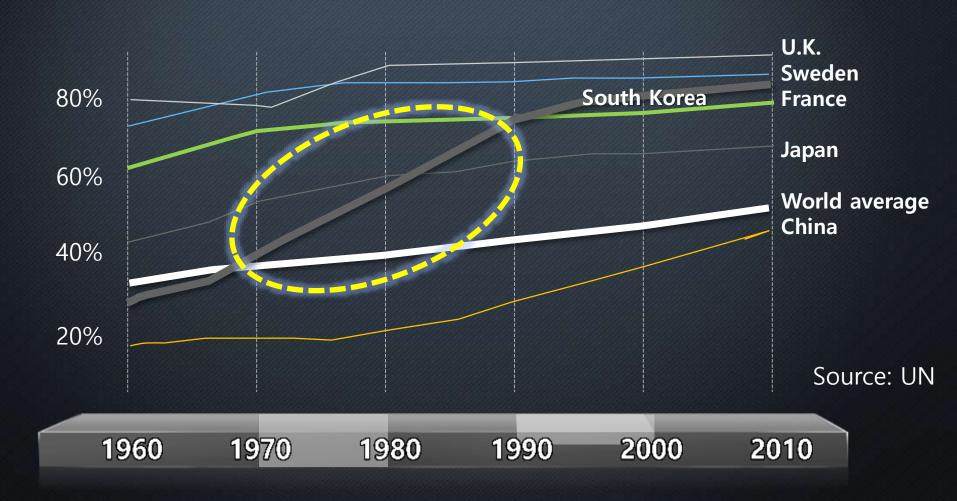




**PAGE: 3/**45




Sharp increase in population due to the rapid urbanization



**PAGE: 4/**45



### Rapid urbanization and economic growth in Seoul





Intensive Economic Growth \_Rising Income(GNI)



Source: the National Statistical Office

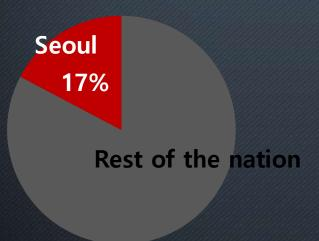
**PAGE: 6/**45

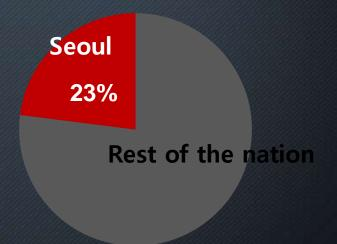


Economic infrastructure concentrated in Seoul

**Number of Businesses: 75,000** 

Gross Regional Domestic Product(GRDP): App. 300trill KRW





1/5 of the nation

1/4 of the nation

**PAGE: 7/45** 

# | Seoul's Experience and Knowhow in Urban administration

During the intensive economic growth, Seoul attained various experiences in urban administration






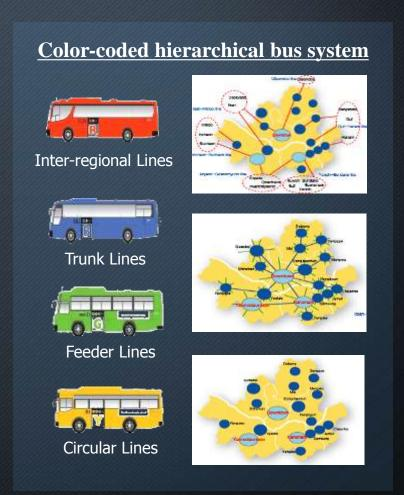
**PAGE: 8/**45

# 02 | Seoul's Experience and Knowhow in Urban administration

#### Public transportation

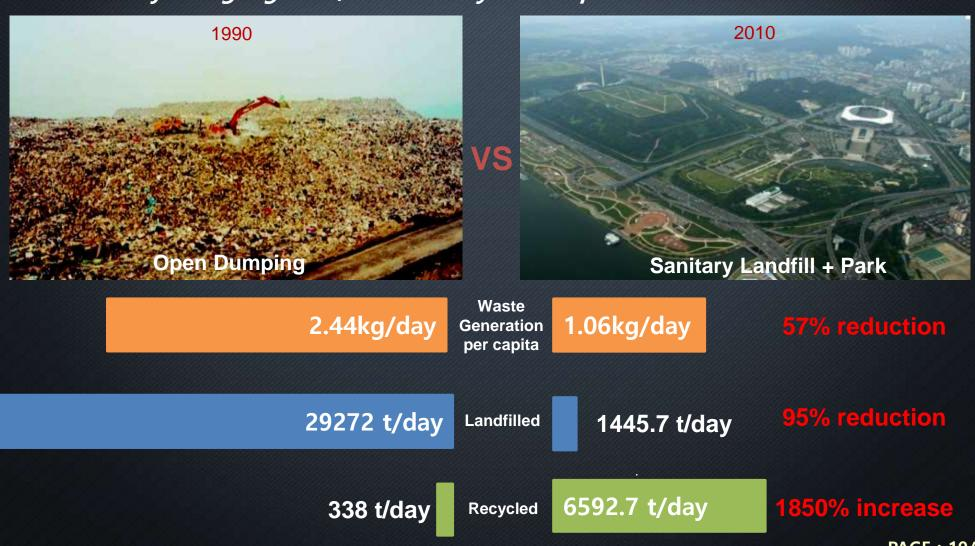
Bus system change (2004)





# Seoul's Experience and Knowhow in Urban administration

#### Created Nanji Hangang Park, Eco-friendly theme park



**PAGE: 10/**45

## **O2** | Seoul's Experience and Knowhow in Urban administration



**PAGE: 11/**45



## 03 | Need for Overseas Policy Sharing Project

Recognized as a role model for rapidly urbanizing cities in tackling urban issues

- O Capital city of the only nation, from a recipient of internal aid to a donor
- O International standing elevated with rapid economic growth and Korean pop culture boom





**PAGE: 12/**45



## 04 |Introduction to Policy Sharing Project

Co-organized 'MetroLab Seoul' with the World Bank (4.28~5.1)

- Explored ways for sharing Seoul's experience in urban management and solutions to metropolitan issues with WB MetroLab member cities
  - 109 participants from 18 cities and WB
- Agreed to cooperate for the application of Seoul policy model
  - Bandung: Integrated monitoring center(TOPIS), groundwork for E-government, Technopolis







## 04 | Introduction to Policy Sharing Project

International Training - Seoul Human Resource Development Center

### Plan of the 2014 Training Program

Month	Fields(City)
March	PRP workshop (MITI members)
April	e-Government (WeGO Member Cities)
April	Urban Transportation (All Cities)
May	Water Management (All Cities)
June	e-Government (All Cities)
July	Urban Management (Singapore)

Month	Fields(City)
August	Urban Management (All Cities)
September	e-Government (Makati, Philippines)
October	e-Government (KOICA)
October	Climate Change (All Cities)
November	Urban Management (Chinese Cities)
November	Transportation (sister and friendship cities)

**PAGE: 14/**45



### **6,200 Foreign City Officials**

Total		6,213
Water supply Environment	Mapo resource recovery plant(1,877), Yeongdengop Arisu Water purification center (431), Office of Waterworks (139), Tancheon Water Treatment Center (55), etc	2,502
Transport∙ Urban Rapid Transit	TOPIS (1,221), Seoul Metropolitan Rapid Transit Center (248), Seoul Metro(145Traffic Headquarters (45)	1,659
Electronic Government	Data center	385
Others (Urban planning Safety, etc)	DMC promotion agency, Seoul Business Agency(664), World cup stadium, underground shopping mall, memorial park ,(414), Seoul Seoul Emergency Operations Center(264), Hangang River promote ship(260), Seoul Welfare Foundation (38), Seoul Volunteer Center(27)	1,667

**PAGE: 15/**45







## 04 | Policy Sharing with Foreign Cities

#### 29 projects with 23 cities in 22 nations

- Transportation TOPIS, transportation card system, policy consulting,
   fare settlement etc.
- Waterworks water loss management, water treatment facilities,
   administration and inspection
- Seoul Metropolitan Rapid Transit Improvement of signaling equipment, track design, management and inspection
- E-government policy consulting, e-office, waste disposal system etc.

**PAGE: 17/**45

